

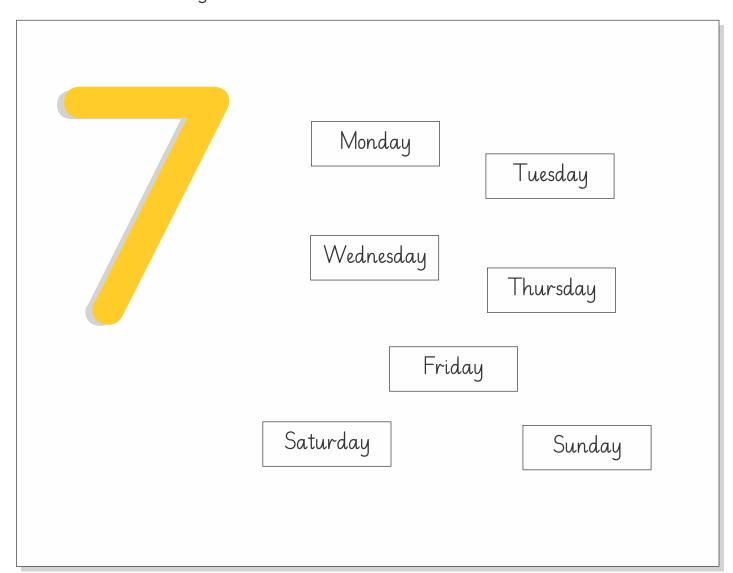
Topic: Number `7' Worksheet #1



Student Name:_____Date:_____

scan QR code for more worksheets

Count and colour days of week.



Trace number 7:				
•	•	<u> </u>	•	




Topic: Number ` 7 ' Worksheet # 2



Student Name:_____Date:____

Trace the number '7' and make '7' dots with your finger to complete the caterpillar.



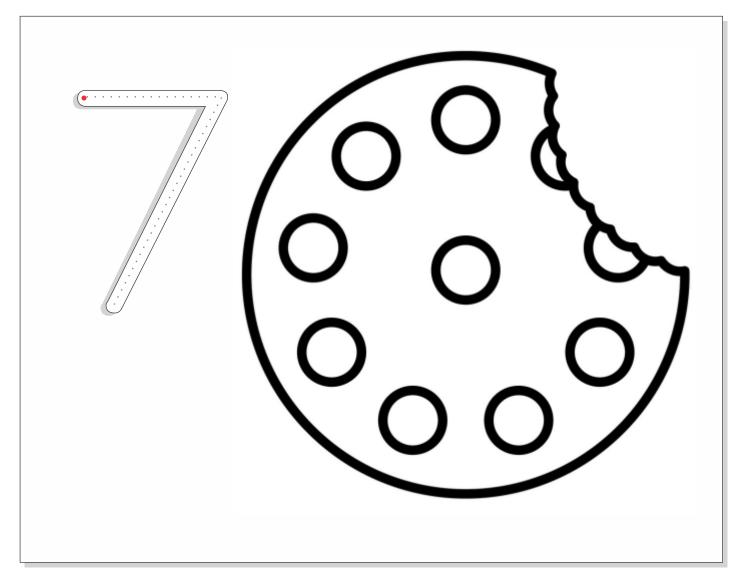
Trace number 7:				
•	•	•	•	
	/	/	/	
•			•	



DOOR	TULLE. IVIOLUTU ST)
Topic: Nun	nber ` 7 ´ Worksheet # 3	
Student Name:	Date:	scan QR code for more worksheets



Cut the '7' small circles and paste it on the cookie:



	•	••••••	••••••
/			
	·	·	·
•••••	•••••	•••••	•••••
/			






Topic: Number $\dot{7}$ 'Worksheet # +



more worksheets

___Date:___ Student Name:

Colour the 7 triangle and trace the number '7'.



ice number 7:				
•	•	•	•	
•		•		




Topic: Number $\dot{7}$ 'Worksheet # 5



scan QR code for more worksheets

Student Name:_____Date:_____

Colour the ice-cream and trace the number '7'.



•	•	•	•	
•	•	•	•	