


Topic: Number `6' Worksheet #1



Student Name:_____Date:____

Find and colour the number '6'.



Trace number 6:





Topic: Number `6' Worksheet #2

| • | |
|---------------|-------|
| Student Name: | Date: |



Cut the red circles and paste '6' peproni and pizza:



| ace number 0: | | | |
|---------------|----------|----------|----------------|
| | | • | , . |
| <u> </u> | <u>,</u> | <u>,</u> | <u> </u> |
| ↓ | | | |



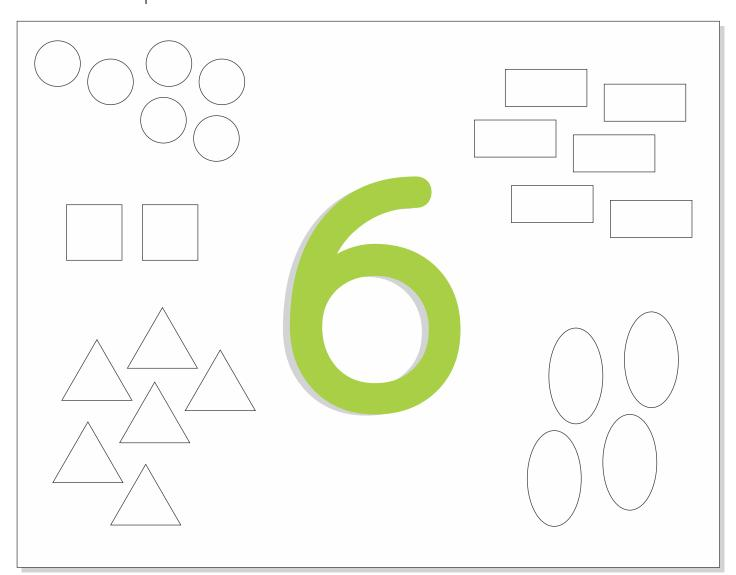
Topic: Number `6' Worksheet #3



scan QR code for more worksheets

Student Name:______Date:_____

Colour the shapes which are 6 in number.




| Name Name | <u> </u> |
|-----------|--------------|
| | |
| | |



| | Topic: Number `6 ' Worksheet #4 | |
|---------------|---------------------------------|------------------|
| Student Name: | Date: | scan QR code for |



Trace number 6 and make 6 dot on dog body with fingers:



| .ce number 6: | | | |
|---------------|---|---|---|
| | Š | Ö | Ö |
| | | | |





Topic: Number `6' Worksheet #5

Student Name:_____Date:____



Colour the strawberries and trace the letter '6'.

