


Topic: Colours



scan QR code for more worksheets

Student Name:\_\_\_\_\_Date:\_\_\_\_\_

#### Colour the fruits that are red:






Topic: Colours

Student Name:\_\_\_\_\_Date:\_\_\_\_



scan QR code for more worksheets

# Colour the objects that are green:






Topic: Colours



scan QR code for more worksheets

Student Name:\_\_\_\_\_Date:\_\_\_\_

Colour the fruits and vegetable that are yellow:






Topic: Colours



scan QR code for more worksheets

Student Name:\_\_\_\_\_Date:\_\_\_\_\_

# Circle te things which are blue:





Topic: Colours



scan QK code tor more worksheets

Student Name:\_\_\_\_\_\_Date:\_\_\_\_\_

Cut the coloured paper (red, yellow, blue, green) into pieces and paste then on house.

